



Today, we are learning to read words that contain **oy** saying /oi/.

The previously learned grapheme 'oi' is usually in the middle of words, such as 'coin'. 'Oy' often comes at the end of a word, such as 'joy'.

Click me for Kit's teaching tips!

Teach



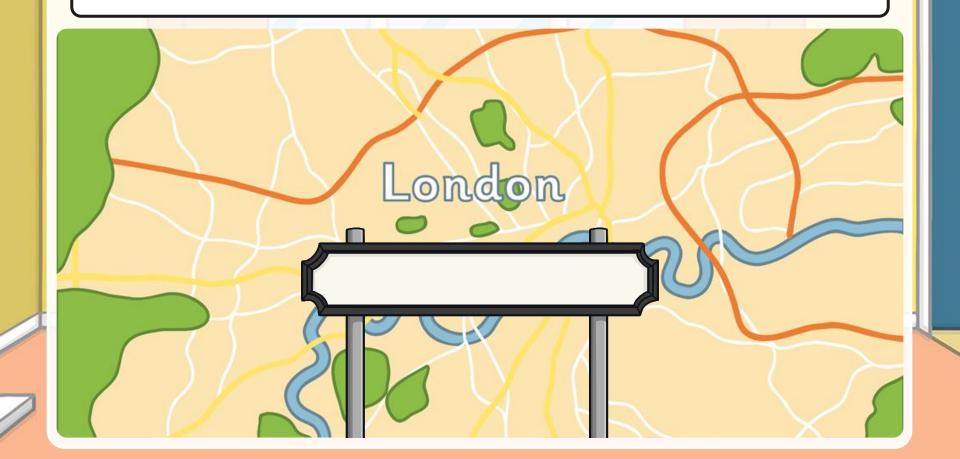




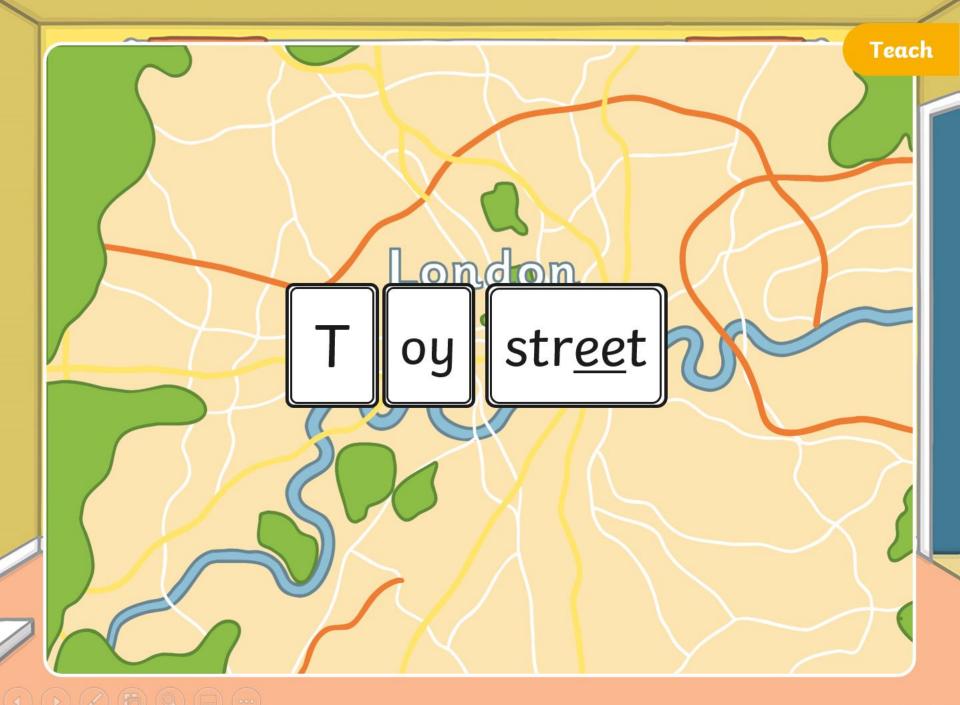
All Kit and Sam talked about on the w<u>ay</u> home from school was London and Bu<u>cking</u>ham Palace. "Let's l<u>oo</u>k at a map to s<u>ee</u> where it is," said Sam.

Street Names

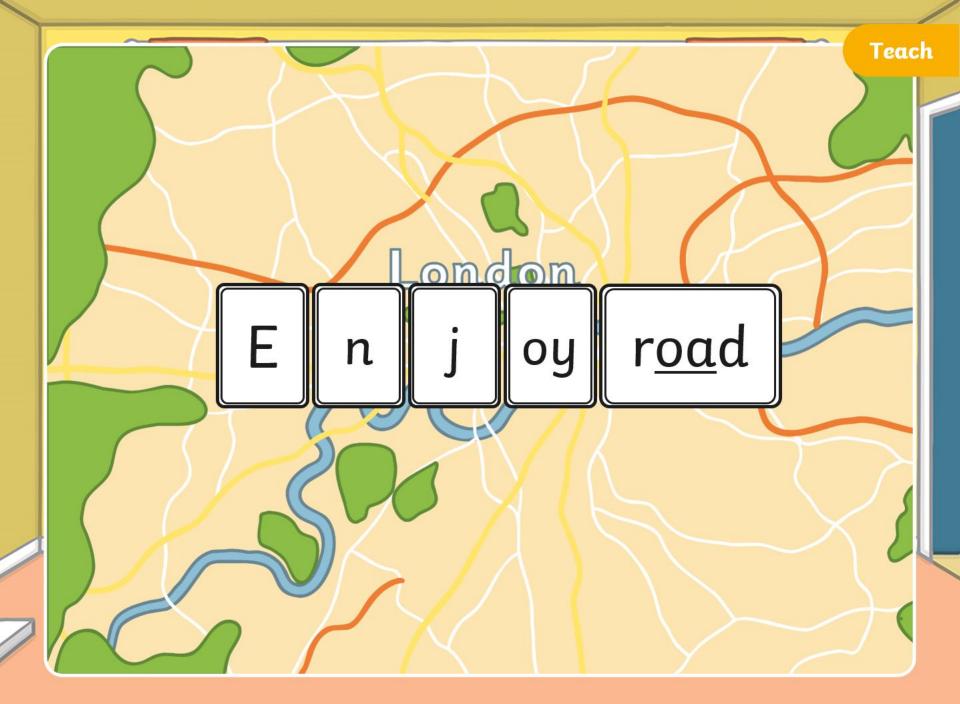
On the map, Sam has spotted some street names. Can you help her to blend the sounds to read the words they make?



Teach










Practise

London Caption Match

Kit and Sam are thinking about what they would like to do if they visited London. Read the sentences in the speech bubbles and match them to the correct picture.








As they were l<u>oo</u>ki<u>ng</u> at the map, Sam had a fantastic idea and jumped <u>for joy</u>. "Should we get the magic map and go to visit London?" she said.

"Yes! I'<u>ll</u> be two minutes," said Kit. "I'll go and l<u>oo</u>k <u>for</u> it."



"Do you <u>th</u>ink we <u>could</u> go and <u>see</u> the palace?" asked Sam. "I'm sure we <u>could</u>," said Kit excitedly. "There are lots of places I would enjoy <u>see</u>ing in London!







